Riverside

info@riverside-furniture.com

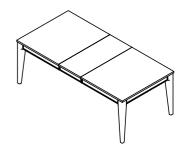
LYDIA
Dining Room
Assembly Instructions

Made in Viet Nam

Warning:

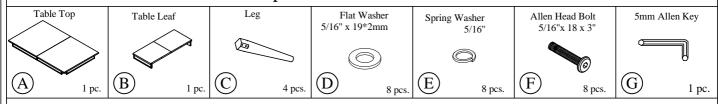
- Be sure to check all packing material carefully for small parts, which may have come loose inside the carton during shipment.
- To prevent possible scratches and damage, this furniture **MUST BE ASSEMBLED BY TWO PEOPLE** on a soft surface such as a blanket or carpet.

Important Use Information: We recommend using coasters, placemats and trivets when placing hot or cold containers on this item. It is also recommended to quickly cleanup any spills to minimize exposure to moisture. Doing so will prolong the life and look of the item for many years.

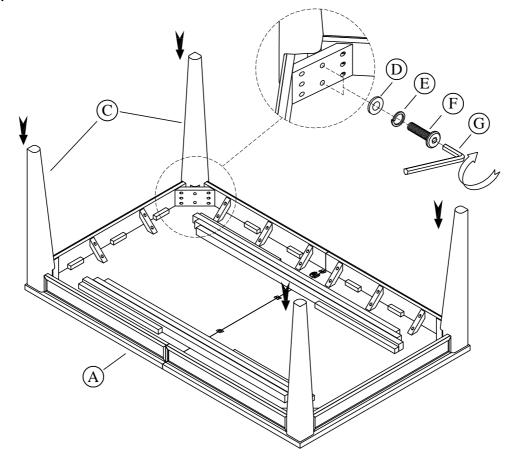


27150 Rectangular Dining Table

Components and Hardware List



STEP 1:





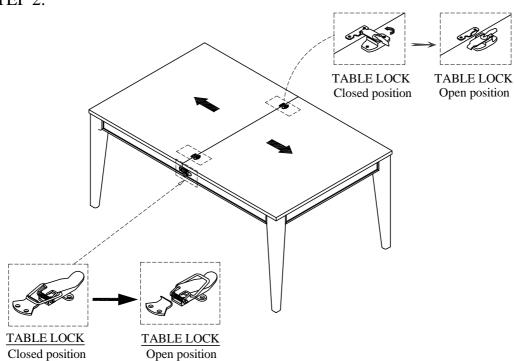
info@riverside-furniture.com

LYDIA Dining Room Assembly Instructions

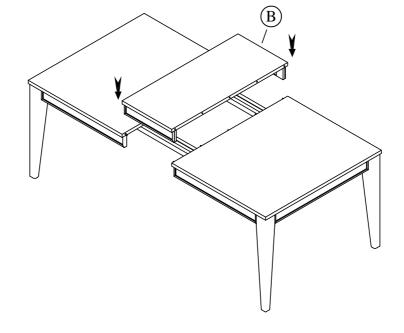
Made in Viet Nam

27150 - Rectangle Dining Table





STEP 3:



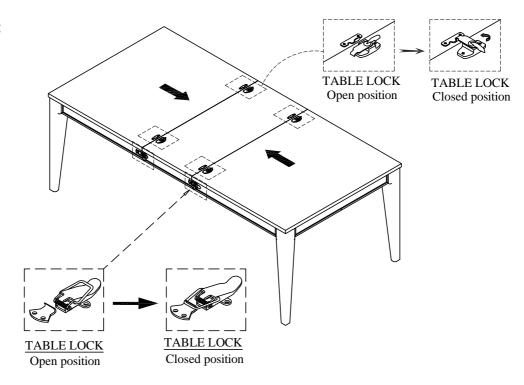


LYDIA
Dining Room
Assembly Instructions

Made in Viet Nam

27150 - Rectangle Dining Table

STEP 4:



Complete

